STANDARD FITTINGS

2" filling port (for fast tank filling) c/w overfill prevention device, mechanical percentage contents gauge, pressure / vacuum relief valve, 2" stationary vent c/w lockable ball valve, 2 x 3" fusible caps and 4 sets of 1" feed & return connections. There is also a 2" feed connection for an auxiliary pump.

INTERNAL PIPE LAYOUT



MODEL SHOWN: 200TT



CSC PLATED










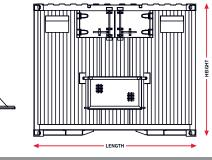
Generator feed and return hoses

FUEL SECURITY

can be fed through letterbox enabling generator to be run whilst connections are kept secure in compartment. All helping to prevent theft and vandalism.

TRANSTAINER DIMENSIONS





TRANSTAINER SPECIFICATIONS							
MODEL	CAPACITY		DIMENSIONS (mm)			WEIGHT (kg)	
-	LITRES	GALLONS	LENGTH	WIDTH	HEIGHT	UNLADEN	MAX LADEN
60TT	5200	1140	1969	2438	2438	2500	7050
100TT	8700	1910	2991	2438	2438	3700	11300
200TT	19400	4270	6058	2438	2438	5500	22500
200TTCAB	16600	3650	6058	2438	2438	5600	20140

TRANSTAINER OPTIONAL PUMPS AND FITTINGS



2MHFP: Semi rotary handpump c/w 4m hose & nozzle. (2F&RMFP: K2 handpump for priming generator feed and return hoses.

EB12VK2HFP: 12v 40L/min. Self-priming pump plus 1" semi rotary hand pump, filter, 4m delivery hose and auto shut-off nozzle. (shown)



EB12VFP: 12v 40 L/min. **EH12VFP:** 12v 70 L/min EH24VFP: 24v 70 L/min. EB240VFP: 240v 45 L/min EB110VFP: 110v 45 L/min.

All above include a self-priming pump c/w filter, 4m delivery hose and auto shut-off nozzle.



EB110VFPFM: 110v 45 L/min. EB240VFPFM: 110v 45 L/min (shown).

All above include a self-priming pump c/w filter, K33 flow meter, 4m delivery hose and auto shut-off nozzle.



CUBE 56: 240v 56 L/min self-priming pump c/w filter, K33 flow meter, 4m delivery hose, auto shut-off nozzle and pump start/ ston lever.

CUBE 70: 240v 70 L/min as above.(shown)

CUBE 70MC: 240v 70 L/min self-priming pump c/w filter, K600 digital flow meter. 4m delivery hose, auto shut-off nozzle, pump start/stop lever and data management.



STANDARD COLOUR RAL 9001

SELSERVFM: 240v 70 L/min self-priming pump c/w filter, K600 digital flow meter, 4m delivery hose, auto shut-off nozzle pump start / stop lever, data management and ticket printer.



Bund/Overfill /Low level

Auto rewind hose reel

c/w 50' of 1 ½" hose

and high speed nozzle



Water and particulate 30 micron

High volume diesel engine

fuel pump c/w mechanical

flow meter, delivery hose

and nozzle.

OTHER COLOURS AVAILABLE ON REQUEST



FOR 200 TTCAB MODEL

suction hose c/w cam couplers.

DIX240VFPFM: As above only 240 volt. DIX 12 VFPEXP: 12v 50 L/min explosion proof pump.

DIX240VFMLC: As above only 240 volt.

FOR 60/100/200 TT MODELS

and 3m suction hose c/w cam couplers.

DIXT240VFPFM: As above only 240 volt.

DIXT240VFMLC: As above only 240 volt.

DIXT12VFPEXP: 12v 50 L/min explosion proof pump.

DIX110VFPFM: 110v 150 L/min self priming pump mounted in frame

DIX110VFMLC: 110v 150 L/min self priming pump mounted in frame c/w LC meter, Weights & Measures Approved meter & ticket printer,

6m delivery hose & nozzle and 3m suction hose c/w cam couplers.

DIXT110VFPFM: 110v 150 L/min self priming pump mounted in trolley c/w mechanical flow meter, 6m delivery hose & nozzle

DIXT110VFMLC: 110v 150 L/min self priming pump mounted in trolley c/w LC meter, Weights & Measures Approved meter & ticket printer, 6m delivery hose & nozzle and 3m suction hose c/w cam couplers.

5MFRKIT3/8: 5m 3/8" feed and return hoses c/w 3/8"

5MFRKIT1/2: 5m 1/2" feed and return hoses c/w 1/2"

MFRKIT1: 5m 1" feed and return hoses c/w 1" male

male and female quick release couplings.

male and female quick release couplings.

and female quick release couplings.

c/w mechanical flow meter, 6m delivery hose & nozzle and 3m





FOR RAPID. LEGAL. BULK FUEL TRANSPORTATION AND **DEPLOYMENT WORLDWIDE!**









1375-5125 GALLONS CAPACITY

TRANSPORT FUEL

AVAILABLE IN

DOUBLE WALL FOR FUEL STORAGE

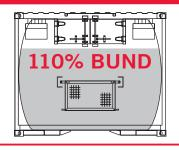
5200-19400 LITRES CAPACITY

ENVIRONMENTALLY AWARE

To comply with Pollution Prevention Guidelines (PPG2/PPG26), the Transtainer range features a fully enclosed steel tank in a steel outer bund with a

BUND CAPACITY OF 110%

The outlets are positioned at the top of the tank to ensure minimal leakage from accidental damage. Any drips from outlets are contained in bunded area.



STRONG AND DURABLE

Outer tank is made from Cor-Ten® steel to prevent corrosion and inner vessel is pressure tested to 4 bar to withstand stresses imposed by different orms of transport

QUALITY ACCREDITATION

Western is an ISO Registered Company ensuring a high level of company administration and service



ECONOMIC STORAGE



TRANSPORTABLE

All fuel tanks carried on a public highway must comply with

ADR REQUIREMENTS

The Transtainer is an ISO container approved under ADR/RID Regulations to transport diesel by road and rail. It is also CSC plated - made to Convention for Safe Containers Standard.





OPTIMUM LOGISTICS



transport, storage and logistics worldwide.

EASY HANDLING



MODEL SHOWN: TT200CAB

TRANSTAINER RANGE

100TT

200TT

200TTCAB

are durable and easy


QUALITY FITTINGS

TRANSTAINER FEATURES

EASY OPERATION

WESU 200823 3

VANDAL PROOF





bility to run up to 4

TRANSTAINER OPTIONS

DIESEL PUMP



Makes the Transtaine a self sufficient fuel station. The high volume diesel engine fuel pump can be refuelled from the tank.

Shown with optional

Vorking platform

valves, connection

and pump which

are housed in the


bunded area.

with safety rail fo

easy access to



CUBE 56 FUEL PUMP



SELF SERVICE FM FUEL PUMP



dispenser with a flow rate of 70 L/min. deal for in-house uel management controlling up to 120 users. The highlights of the standard kit include ticket printer and electronic key for A water filter is an option.

Accurate fast diesel

TRANSFER PUMP



(110 or 240 volt), all purpose pump. Can be used in non-explosive and explosive environments. Capable of pumping diesel fuel, motor oil, antifreeze, gasoline, gear lubes, etc. This high quality, durable pump features a reversible by-pass, wiper blade" technology, can operate dry and is self priming.

ligh volume electric

MULTIPLE FUEL SUPPLY

enerators at same time, reducing site area required for

4016 Quartz Drive

Santa Rosa, CA 95405 Phone: 707 539-9003

Fax: 707 539-5212

Email: sales@generatorjoe.NET Web www.generatorjoe.NET

WESU 200823 3

20T2



ADR

GeneratorJoe

ADR APPROVED