Model: 900REOZDE

KOHLER. Power Systems

380-600 V

Diesel



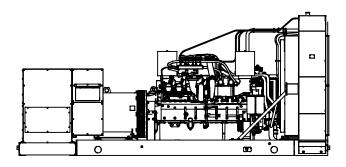
Tier 2 EPA-Certified for Stationary Emergency Applications

50 Hz

Ratings Range

		00 112	00 112
Standby:	kW	785-910	640-800
-	kVA	981-1138	800-1000
Prime:	kW	715-830	584-728
	kVΔ	894-1038	730-910

60 Hz



Standard Features

- Kohler Co. provides one-source responsibility for the generating system and accessories.
- The generator set and its components are prototype-tested, factory-built, and production-tested.
- The 60 Hz generator set offers a UL 2200 listing.
- The generator set accepts rated load in one step.
- The 60 Hz generator set meets NFPA 110, Level 1, when equipped with the necessary accessories and installed per NFPA standards.
- A standard one-year limited warranty covers all systems and components. Two-, five-, and ten-year extended warranties are also available.

Alternator features:

- The pilot-excited, permanent magnet (PM) alternator provides superior short-circuit capability.
- The brushless, rotating-field alternator has broadrange reconnectability.

Other features:

- Kohler designed controllers for guaranteed system integration and remote communication. See Controllers on page 3.
- The low coolant level shutdown prevents overheating (standard on radiator models only).
- Integral vibration isolation eliminates the need for under-unit vibration spring isolators.
- An electronic, isochronous governor delivers precise frequency regulation.
- Multiple circuit breaker configurations.

Generator Set Ratings

				150°C Standby		130°C Standby		125°C Prime I		105°C Prime F	
Alternator	Voltage	Ph	Hz	kW/kVA	Amps	kW/kVA	Amps	kW/kVA	Amps	kW/kVA	Amps
	240/416	3	60	825/1031	1431	785/981	1362	770/963	1336	715/894	1240
	277/480	3	60	900/1125	1353	825/1031	1240	820/1025	1233	800/1000	1203
5M4036	220/380	3	50	704/880	1337	652/815	1238	664/830	1261	600/750	1140
	230/400	3	50	712/890	1285	688/860	1241	672/840	1212	632/790	1140
	240/416	3	50	668/835	1159	640/800	1110	628/785	1089	584/730	1013
5M4038	240/416	3	60	885/1106	1535	835/1044	1449	820/1025	1423	770/963	1336
	277/480	3	60	900/1125	1353	900/1125	1353	820/1025	1233	820/1025	1233
	220/380	3	50	764/955	1451	720/900	1367	696/870	1322	664/830	1261
	230/400	3	50	768/960	1386	744/930	1342	700/875	1263	676/845	1220
	240/416	3	50	748/935	1298	724/905	1256	704/880	1221	660/825	1145
	220/380	3	60	830/1038	1576	830/1038	1576	755/944	1434	755/944	1434
	240/416	3	60	910/1138	1579	910/1138	1579	830/1038	1440	830/1038	1440
514044	277/480	3	60	910/1138	1368	910/1138	1368	830/1038	1248	830/1038	1248
5M4044	220/380	3	50	800/1000	1519	800/1000	1519	728/910	1383	728/910	1383
	230/400	3	50	800/1000	1443	800/1000	1443	728/910	1313	728/910	1313
	240/416	3	50	800/1000	1388	800/1000	1388	728/910	1263	728/910	1263
5M4168	220/380	3	60	900/1125	1709	900/1125	1709	820/1025	1557	820/1025	1557
5M4280	347/600	3	60	900/1125	1083	900/1125	1083	820/1025	986	820/1025	986

RATINGS: All three-phase units are rated at 0.8 power factor. Standby Ratings: The standby rating is applicable to varying loads for the duration of a power outage. There is no overload capability for this rating. Prime Power Ratings: At varying load, the number of generator set operating hours is unlimited. A 10% overload capacity is available for one hour in twelve. Ratings are in accordance with ISO-8528-1 and ISO-3046-1. For limited running time and continuous ratings, consult the factory. Obtain technical information bulletin (TIB-101) for ratings guidelines, complete reserves the right to change the design or specifications without notice and without any obligation or liability whatsoever.

Alternator Specifications

Specifications	S	Alternator	
Туре		4-Pole, Rotating-Field	
Exciter type		Brushless, Permanent- Magnet Pilot Exciter	
Leads: quantit	y, type	10, Reconnectable	
Voltage regula	tor	Solid-State, Volts/Hz	
Insulation:		NEMA MG1	
Material		Class H, Synthetic, Nonhygroscopic	
Temperat	ture rise	130°C, 150°C Standby	
Bearing: quant	tity, type	1, Sealed	
Coupling		Flexible Disc	
Amortisseur w	indings	Full	
Rotor balancin	ıg	125%	
Voltage regula	tion, no-load to full-load	Controller Dependent	
One-step load	acceptance	100% of Rating	
Unbalanced Io	ad capability	100% of Rated Standby Current	
Peak motor sta	arting kVA:	(35% dip for voltages below)	
480 V	5M4036 (10 lead)	3150 (60 Hz), 2400 (50 Hz)	
480 V	5M4038 (4 lead)	3050 (60 Hz), 2350 (50 Hz)	
480 V	5M4044 (4 bus bar)	3900 (60 Hz), 2650 (50 Hz)	
380 V 600 V	5M4168 (4 bus bar) 5M4280 (4 bus bar)	2700 (60 Hz) 3450 (60 Hz)	
000 V	JIVI7200 (4 DUS DAI)	3430 (00 FIZ)	

- NEMA MG1, IEEE, and ANSI standards compliance for temperature rise and motor starting.
- Sustained short-circuit current of up to 300% of the rated current for up to 10 seconds.
- Sustained short-circuit current enabling downstream circuit breakers to trip without collapsing the alternator field.
- Self-ventilated and dripproof construction.
- Superior voltage waveform from two-thirds pitch windings and skewed stator.
- Digital solid-state, volts-per-hertz voltage regulator with ±0.25% no-load to full-load regulation.
- Brushless alternator with brushless pilot exciter for excellent load response.

Application Data

Engine

Engine Specifications	60 Hz	50 Hz	
Manufacturer	Detroit Die	esel/MTU	
Engine: model	16V2000	16V2000	
	G45 R163-8A37	G25 R163-8A38	
Engine: type	4-C\		
Engine. type	Turbocharged		
Cylinder arrangement	16		
Displacement, L (cu. in.)	31.84	(1943)	
Bore and stroke, mm (in.)	130 x 150 (5.12 x 5.91)	
Compression ratio	16.	0:1	
Piston speed, m/min. (ft./min.)	540 (⁻	1772)	
Main bearings: quantity, type	9, Precision	Half Shells	
Rated rpm	1800	1500	
Max. power at rated rpm, kWm (BHP)	1010 (1354)	890 (1194)	
Cylinder head material	Cast	Iron	
Crankshaft material	Forged	Steel	
Valve (exhaust) material	Austenit	ic Steel	
Governor: type, make/model	ADEC Electronic Control		
Frequency regulation, no-load to-full load Isochronous		onous	
Frequency regulation, steady state	±0.25%		
Frequency	Fixed		
Air cleaner type, all models	Di	ry	
Fredrica and t			

Exhaust

Exhaust System	60 Hz	50 Hz
Exhaust flow at rated kW, m ³ /min. (cfm)	210 (7416)	180 (6357)
Exhaust temperature at rated kW, dry exhaust, °C (°F)	530	(986)
Maximum allowable back pressure, kPa (in. Hg)	8.5	(2.5)
Exh. outlet size at eng. hookup, mm (in.)	See AD\	/ drawing

Engine Electrical

Engine Electrical System	60 Hz	50 Hz	
Battery charging alternator:			
Ground (negative/positive)	Negative		
Volts (DC)	24	4	
Ampere rating	70	כ	
Starter motor rated voltage (DC)	24	4	
Battery, recommended cold cranking amps (CCA):			
Qty., CCA rating each	Two,	1150	
Battery voltage (DC)	12	2	
Eugl			

Fuel

Fuel System	60 Hz	50 Hz
Fuel supply line, min. ID, mm (in.)	12 ((0.5)
Fuel return line, min. ID, mm (in.)	6 (0	.25)
Max. fuel flow, Lph (gph)	480	(127)
Min./max. fuel pressure at engine supply connection, kPa (in. Hg)	-30/50 (-	8.8/14.8)
Max. return line restriction, kPa (in. Hg)	50 (⁻	14.7)
Fuel filter: quantity, type	1, Secondary	
Recommended fuel	#2 D	iesel

Lubrication

Lubricating System	60 Hz	50 Hz
Туре	Full Pre	essure
Oil pan capacity dipstick mark max., L (qt.)	88 (,
Oil pan capacity, initial filling, L (qt.) Oil filter: quantity, type	102 (2, Car	,
Oil cooler	2, Car Water-0	U

Application Data

Cooling

Jooning		
Radiator System	60 Hz	50 Hz
Ambient temperature, °C (°F)	40 (104)	
Engine water capacity, L (gal.)	150	(40)
Radiator system capacity, including engine, L (gal.)	318	(84)
Engine jacket water flow, Lpm (gpm)	833 (220)	667 (176)
Charge cooler water flow, Lpm (gpm)	258 (68)	233 (62)
Heat rejected to cooling water at rated kW, dry exhaust, kW (Btu/min.)	355 (20206)	375 (21345)
Heat rejected to charge cooling water at rated kW, dry exhaust, kW (Btu/min.)	290 (16507)	195 (11099)
Water pump type	Centrifugal	
Fan diameter, including blades, mm (in.)	1524	ł (60)
Fan, kWm (HP)	43 (58)	25 (34)
Max. restriction of cooling air, intake and discharge side of radiator, kPa (in. $\rm H_2O$)	0.125 (0.5)	

High Ambient Radiator System	60 Hz	50 Hz
Ambient temperature, °C (°F)	50 (122)	
Engine jacket water capacity, L (gal.)	150 (40)	
Radiator system capacity, including engine, L (gal.)	360	(95)
Engine jacket water flow, Lpm (gpm)	833 (220)	667 (176)
Charge cooler water flow, Lpm (gpm)	258 (68)	233 (62)
Heat rejected to cooling water at rated kW, dry exhaust, kW (Btu/min.)	355 (20206)	375 (21345)
Heat rejected to charge cooling water at rated kW, dry exhaust, kW (Btu/min.)	290 (16507)	195 (11099)
Water pump type	Centrifugal	
Fan diameter, including blades, mm (in.)	1524 (60)	
Fan, kWm (HP)	63 (84)	36 (48)
Max. restriction of cooling air, intake and discharge side of radiator, kPa (in. $\rm H_2O$)	0.125 (0.5)	

Remote Radiator System†	60 Hz	50 Hz
Exhaust manifold type	Dry	
Connection sizes:		
Water inlet/outlet, mm (in.)	77	(3)
Intercooler inlet/outlet, mm (in.)	outlet, mm (in.) 51 (2)	
Static head allowable above engine, kPa (ft. H ₂ O)	149	(50)

[†] Contact your local distributor for cooling system options and specifications based on your specific requirements.

Operation Requirements

Air Requirements	60 Hz	50 Hz
Radiator-cooled cooling air, m³/min. (scfm)‡	1108 (39101)	922 (32584)
High ambient radiator-cooled cooling air, m³/min. (scfm)‡	1434 (50638)	1195 (42198)
Cooling air required for generator set when equipped with city water cooling or remote radiator, based on 14°C (25°F) rise, m³/min. (scfm)‡	351 (1	2400)
Combustion air, m ³ /min. (cfm)	84 (2966)	66 (2331)
Heat rejected to ambient air:		
Engine, kW (Btu/min.)	45 (2	2559)
Alternator, kW (Btu/min.)	53 (3	8014)
$$$ Air density = 1.20 kg/m^3 (0.075 lbm/ft^3)$		

Fuel Consumption	60 Hz	50 Hz
Diesel, Lph (gph) at % load	Standby Rating	
100%	244.5 (64.6)	208.1 (55.0)
75%	186.9 (49.4)	154.5 (40.8)
50%	127.0 (33.6)	105.6 (27.9)
25%	70.7 (18.7)	58.3 (15.4)
Diesel, Lph (gph) at % load	Prime Rating	
100%	222.5 (58.8)	189.4 (50.0)
75%	170.1 (45.0)	142.0 (37.5)
50%	116.1 (30.7)	97.1 (25.6)
25%	65.4 (17.3)	54.0 (14.3)

Controllers




Decision-Maker® 3000 Controller

Provides advanced control, system monitoring, and system diagnostics for optimum performance and compatibility.

- Digital display and menu control provide easy local data access
- Measurements are selectable in metric or English units
- Remote communication thru a PC via network or modem configuration
- Integrated hybrid voltage regulator with ±0.5% regulation
- Built-in alternator thermal overload protection
- NFPA 110 Level 1 capability

Refer to G6-100 for additional controller features and accessories.

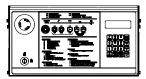


Decision-Maker® 550 Controller

Provides advanced control, system monitoring, and system diagnostics with remote monitoring capabilities.

- Digital display and keypad provide easy local data access
- Measurements are selectable in metric or English units
- Remote communication thru a PC via network or modem configuration
- Controller supports Modbus® protocol
- Integrated voltage regulator with ±0.25% regulation
- Built-in alternator thermal overload protection
- NFPA 110 Level 1 capability

Refer to G6-46 for additional controller features and accessories.



Decision-Maker® 6000 Paralleling Controller

Provides advanced control, system monitoring, and system diagnostics with remote monitoring capabilities for paralleling multiple generator sets.

- Paralleling capability with first-on logic, synchronizer, kW and kVAR load sharing, and protective relays
- Digital display and keypad provide easy local data access
- Measurements are selectable in metric or English units
- Remote communication thru a PC via network or modem configuration
- Controller supports Modbus® protocol
- Integrated voltage regulator with ±0.25% regulation
- Built-in alternator thermal overload protection
- NFPA 110 Level 1 capability

Refer to G6-107 for additional controller features and accessories.

KOHLER CO., Kohler, Wisconsin 53044 USA Phone 920-457-4441, Fax 920-459-1646 For the nearest sales and service outlet in the US and Canada, phone 1-800-544-2444 KOHLERPower.com

Kohler Power Systems Asia Pacific Headquarters 7 Jurong Pier Road Singapore 619159 Phone (65) 6264-6422, Fax (65) 6264-6455

Standard Features

- Alternator Protection
- **Customer Connection** (standard with Decision-Maker® 6000 controller only)
- Engine Closed Crankcase Breather
- Local Emergency Stop Switch
- Oil Drain Extension
- Operation and Installation Literature

Battery

■ Battery Charger, Equalize/Float Type

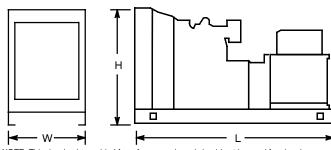
Available C	Options
-------------	---------

	Radiator Core Guard				
Available Options					
ū	Approvals and Listings CSA Approval IBC Seismic Certification UL 2200 Listing				
_	Enclosed Unit Sound Enclosure/Fuel Tank Package Weather Enclosure/Fuel Tank Package				
_ _	Open Unit Exhaust Silencer, Critical (kits: PA-354880 qty. 2 or PA-354898 qty. 1) Exhaust Silencer, Hospital (kits: PA-354905 qty. 2 or PA-354912 qty. 1) Flexible Exhaust Connector, Stainless Steel				
	Fuel System Flexible Fuel Lines Fuel Pressure Gauge Fuel/Water Separator				
	Controller Common Failure Relay (Decision-Maker® 550 and 6000 controllers only) Communication Products and PC Software Customer Connection (Decision-Maker® 550 controller only) Decision-Maker® Paralleling System (DPS) (Decision-Maker® 6000 controller only) Dry Contact (isolated alarm) (Decision-Maker® 550 and 6000 controllers only)				
ā	Input/Output Module (Decision-Maker® 3000 controller only) Prime Power Switch (Decision-Maker® 550 and 6000 controllers) Remote Audiovisual Alarm Panel (Decision-Maker® 550 only) Remote Emergency Stop Remote Mounting Cable Remote Serial Annunciator Panel Run Relay				
0000 00	Cooling System Block Heater; 9000 W, 208 V, 1 Ph Block Heater; 9000 W, 240 V, (Select 1 Ph or 3 Ph) Block Heater; 9000 W, 380 V, 3 Ph Block Heater; 9000 W, 480 V, (Select 1 Ph or 3 Ph) Recommended for Ambient Temperatures Below 10°C (50°F) High Ambient Radiator Remote Radiator Setup				
	Electrical System Alternator Strip Heater				

_	Battery Rack and Cables Bus Bar
_	Line Circuit Breaker (NEMA type 1 enclosure) Line Circuit Breaker with Shunt Trip (NEMA type 1 enclosure)
	Paralleling System
	Manual Speed Adjustment (Decision-Maker® 3000 and 550 controllers only)
_	Remote Voltage Adjustment Control Voltage Sensing (Decision-Maker® 6000 controller only)
	Miscellaneous
	Air Cleaner, Heavy Duty
	Air Cleaner Restriction Indicator
_	Engine Fluids (oil and coolant) Added
	Rated Power Factor Testing
	Literature
	General Maintenance
_	NFPA 110
_	Overhaul
┙	Production
	Warranty
_	2-Year Basic
	2-Year Prime
_	5-Year Basic
	5-Year Comprehensive 10-Year Major Components
_	, ,
_	Other Options
<u>~</u>	
DΊΙ	mensions and Weights

■ Battery Heater

Overall Size, max., L x W x H, mm (in.): 5179 x 1929 x 2408 (203.9 x 75.9 x 94.8) Weight, radiator model, max. wet, kg (lb.): 7663 (16893)



NOTE: This drawing is provided for reference only and should not be used for planning installation. Contact your local distributor for more detailed information.

DISTRIBUTED BY:

© 2011, 2012, 2013 by Kohler Co. All rights reserved.