# Model: 40REOZK

# KOHLER. Power Systems

208-600 V

Diesel

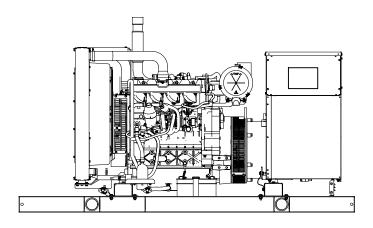
### 9001 KOHLER POWER SYSTEMS NATIONALLY REGISTERED

### *Tier 3 EPA-Certified for Stationary Emergency Applications (Not for sale in California)*

### **Ratings Range**

Standby:	kW kVA
Prime:	kVA kVA

**60 Hz** 37-42 37-52 34-37 34-46



## **Generator Set Ratings**

				130°C Rise Standby Rating		105°C Rise Prime Rating	
Alternator	Voltage	Ph	Hz	kW/kVA	Amps	kW/kVA	Amps
	120/208	3	60	42/52	145	37/46	128
	127/220	3	60	42/52	137	37/46	121
	120/240	3	60	41/51	123	37/46	111
	120/240	1	60	37/37	154	34/34	141
4P5X	139/240	3	60	42/52	126	37/46	111
	220/380	3	60	41/51	77	37/46	70
	277/480	3	60	42/52	63	37/46	55
	347/600	3	60	42/52	50	37/46	44
	120/208	3	60	42/52	145	37/46	128
	127/220	3	60	42/52	137	37/46	121
	120/240	3	60	41/51	123	37/46	111
4P7BX	120/240	1	60	40/40	166	36/36	150
4P7BX	139/240	3	60	42/52	126	37/46	111
	220/380	3	60	42/52	79	37/46	70
	277/480	3	60	42/52	63	37/46	55
	347/600	3	60	42/52	50	37/46	44
4Q5X	120/240	1	60	40/40	166	36/36	150
4Q7BX	120/240	1	60	40/40	166	36/36	150

# **Standard Features**

- Kohler Co. provides one-source responsibility for the generating system and accessories.
- The generator set and its components are prototype-tested, factory-built, and production-tested.
- The 60 Hz generator set offers a UL 2200 listing.
- The generator set accepts rated load in one step.
- The 60 Hz generator set meets NFPA 110, Level 1, when equipped with the necessary accessories and installed per NFPA standards.
- The generator set engine is certified to meet the Environmental Protection Agency (EPA) emergency stationary emissions requirements.
- A one-year limited warranty covers all generator set systems and components. Two- and five-year extended limited warranties are also available.
- Alternator features:
  - The unique Fast-Response<sup>®</sup> X excitation system delivers excellent voltage response and short-circuit capability using a rare-earth, permanent magnet (PM)-excited alternator.
  - The brushless, rotating-field alternator has broadrange reconnectability.
- Other features:
  - Kohler designed controllers for guaranteed system integration and remote communication. See Controllers on page 3.
  - The low coolant level shutdown prevents overheating (standard on radiator models only).
  - Integral vibration isolation eliminates the need for under-unit vibration spring isolators.

RATINGS: All three-phase units are rated at 0.8 power factor. All single-phase units are rated at 1.0 power factor. Standby Ratings: Standby rating is applicable to varying loads for the duration of a power outage. There is no overload capability for this rating. Prime Power Ratings: At varying load, the number of generator set operating hours is unlimited. A 10% overload capacity is available for one hour in twelve. Ratings are in accordance with ISO-8528-1 and ISO-3046-1. For limited running time and continuous ratings, consult the factory. Obtain the technical information bulletin (TIB-101) for ratings guidelines, complete ratings definitions, and site condition derates. The generator set manufacturer reserves the right to change the design or specifications without notice and without any obligation or liability whatsoever. G5-437 (40REOZK) 2/16a

# **Alternator Specifications**

Specifications	Alternator
Manufacturer	Kohler
Туре	4-Pole, Rotating-Field
Exciter type	Brushless, Rare-Earth Permanent Magnet
Leads: quantity, type	
	12, Reconnectable 4, 110-120/220-240
Voltage regulator	Solid State, Volts/Hz
Insulation:	NEMA MG1
Material	Class H
Temperature rise	130°C, Standby
Bearing: quantity, type	1, Sealed
Coupling	Flexible Disc
Amortisseur windings	Full
Voltage regulation, no-load to full-load	Controller Dependent
One-step load acceptance	100% of Rating
Unbalanced load capability	100% of Rated Standby Current

- NEMA MG1, IEEE, and ANSI standards compliance for temperature rise and motor starting.
- Sustained short-circuit current of up to 300% of the rated current for up to 10 seconds.
- Sustained short-circuit current enabling downstream circuit breakers to trip without collapsing the alternator field.
- Self-ventilated and dripproof construction.
- Windings are vacuum-impregnated with epoxy varnish for dependability and long life.
- Superior voltage waveform from a two-thirds pitch stator and skewed rotor.

Specifica	tions	Alternator
Peak moto	or starting kVA @ 0.3 PF:	(35% dip for voltages below)
480 V	4P5X (12 lead)	138
480 V	4P7BX (12 lead)	180
240 V	4Q5X (4 lead)	92
240 V	4Q7BX (4 lead)	113

Full Pressure

15.3 (16.2)

15.6 (16.5)

1, Cartridge

Water-Cooled

# Application Data

### **Engine Electrical**

Lubricating System

Oil pan capacity, L (qt.)

Oil filter: quantity, type

Oil pan capacity with filter, L (qt.)

Туре

Oil cooler

3		3	
Engine Specifications		Engine Electrical System	
Manufacturer	Kohler Diesel	Battery charging alternator:	
Engine model	KDI 3404TM	Ground (negative/positive)	Negative
Engine type	4-Cycle, Turbocharged	Volts (DC)	12
Cylinder arrangement	4 Inline	Ampere rating	90
Displacement, L (cu. in.)	3.4 (207)	Starter motor rated voltage (DC)	12
Bore and stroke, mm (in.)	96 x 116 (3.28 x 4.57)	Battery, recommended cold cranking	
Compression ratio	18.5:1	amps (CCA):	
Piston speed, m/min. (ft./min.)	418 (1371)	Quantity, CCA rating	One, 650
Main bearings: quantity, type	5, Replaceable Insert	Battery voltage (DC)	12
Rated rpm	1800	Fuel	
Max. power at rated rpm, kWm (BHP)	50 (67)	Fuel	
Cylinder head material	Cast Iron	Fuel System	
Crankshaft material	Cast Iron	Fuel supply line, min. ID, mm (in.)	8.0 (0.31)
Valve material:		Fuel return line, min. ID, mm (in.)	6.0 (0.25)
Intake	Chromium-Silicon Steel	Max. lift, engine-driven fuel pump, m (ft.)	3.0 (10.0)
Exhaust	Chromium Steel	Max. fuel flow, Lph (gph)	46 (12.2)
Governor: type, make/model	Stanadyne/Mechanical	Max. return line restriction, kPa (in. Hg)	20 (5.9)
	(or Electronic *)	Fuel filter	
	Droop, 5%	Prefilter	74 Microns
Frequency regulation, no-load to full-load	(or Isochronous *)	Primary/Water Separator	5 Microns @ 98%
Frequency regulation, steady state	±0.5%		Efficiency
Frequency	Fixed	Recommended fuel	#2 Ultra Low Sulfur Diese
Air cleaner type, all models	Dry	Lubrication	
* Doguiroo ovoilable electropic governer e	ntion	Lubrication	

\* Requires available electronic governor option

### Exhaust

Engine

Exhaust System	
Exhaust manifold type	Dry
Exhaust flow at rated kW, m <sup>3</sup> /min. (cfm)	8.1 (286)
Exhaust temperature at rated kW, dry exhaust, °C (°F)	490 (914)
Minimum/maximum allowable back pressure, kPa (in. Hg)	6 (1.8)/9 (2.7)
Exhaust outlet size at engine hookup, mm (in.)	76.5 (3.0)

## **Application Data**

### Cooling

Radiator System	
Ambient temperature, °C (°F) *	50 (122)
Engine jacket water capacity, L (gal.)	4.5 (1.19)
Radiator system capacity, including engine, L (gal.)	12.3 (3.2)
Engine jacket water flow, Lpm (gpm)	125 (33)
Heat rejected to cooling water at rated kW, dry exhaust, kW (Btu/min.)	32 (1821)
Heat rejected to air charge cooler at rated kW, dry exhaust, kW (Btu/min.)	11 (626)
Water pump type	Centrifugal
Fan diameter, including blades, mm (in.)	597 (23.5)
Fan, kWm (HP)	1.8 (2.3)
Max. restriction of cooling air, intake and discharge side of radiator, kPa (in. $H_2O$ )	0.125 (0.5)

\* Enclosure reduces ambient temperature capability by 5°C (9°F).

### **Operation Requirements**

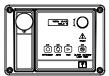
Air Requirements	
Radiator-cooled cooling air, m <sup>3</sup> /min. (scfm) †	96.3 (3400)
Combustion air, m <sup>3</sup> /min. (cfm)	4.5 (159)
Heat rejected to ambient air:	
Engine, kW (Btu/min.)	10.5 (600)
Alternator, kW (Btu/min.)	7.6 (435)
Max. air intake restriction, kPa (in. Hg)	5.2 (1.54)

† Air density = 1.20 kg/m<sup>3</sup> (0.075 lbm/ft<sup>3</sup>)

#### Fuel Consumption

Diesel, Lph (gph) at % load	Standby Rat	ing
100%	14.0 (3.7	7)
75%	11.7 (3.1	)
50%	9.1 (2.4	I)
25%	4.9 (1.3	3)
Diesel, Lph (gph) at % load	Prime Ratir	ng
100%	13.2 (3.5	5)
100% 75%	13.2 (3.5 10.6 (2.8	<i>,</i>
	(	3)
75%	10.6 (2.8	) ))

### Controllers



#### Decision-Maker<sup>®</sup> 3000 Controller

Provides advanced control, system monitoring, and system diagnostics for optimum performance and compatibility.

- Digital display and menu control provide easy local data access
- Measurements are selectable in metric or English units
- Remote communication thru a PC via network or serial configuration
- Controller supports Modbus® protocol
- Integrated hybrid voltage regulator with ±0.5% regulation
- Built-in alternator thermal overload protection
- NFPA 110 Level 1 capability

Refer to G6-100 for additional controller features and accessories.



#### Decision-Maker<sup>®</sup> 550 Controller

Provides advanced control, system monitoring, and system diagnostics with remote monitoring capabilities.

- Digital display and keypad provide easy local data access
- Measurements are selectable in metric or English units
- Remote communication thru a PC via network or
- modem configuration
- Controller supports Modbus<sup>®</sup> protocol
- Integrated voltage regulator with ±0.25% regulation
- Built-in alternator thermal overload protection
- NFPA 110 Level 1 capability

Refer to G6-46 for additional controller features and accessories.

Modbus® is a registered trademark of Schneider Electric.

### Additional Standard Features

- Air Cleaner, Heavy Duty
- Alternator Protection
- Battery Rack and Cables
- Open Crankcase Ventilation
- Oil Drain and Coolant Drain with Hose Barb
- Oil Drain Extension (with narrow skid and enclosure models only)
- Operation and Installation Literature
- Radiator Drain Extension (with enclosure models only)
- Stainless Steel Fasteners on Enclosure (with enclosure models only)

### **Available Options**

#### Approvals and Listings

- CSA Certified
- IBC Seismic Certification
- UL2200 Listing

### Enclosed Unit

- Sound Enclosure (with enclosed critical silencer)
- U Weather Enclosure (with enclosed critical silencer)
- □ Stainless Steel Latches and Hinges

#### Open Unit

- Exhaust Silencer, Critical (kit: PA-324470)
- Flexible Exhaust Connector, Stainless Steel

### Fuel System

- Flexible Fuel Lines
- Fuel Pressure Gauge
- Subbase Fuel Tanks

### Controller

- Common Failure Relay
- Communication Products and PC Software (550 controller only)
- Customer Connection (550 controller only)
- Dry Contact (isolated alarm) (550 controller only)
- Input/Output Module
- Manual Speed Adjust
- (requires Electronic Governor or 550 controller)
- Remote Annunciator Panel
- Remote Emergency Stop
- Run Relay

### **Cooling System**

- Block Heater (1000 W, 110-120 V)
- Recommended for ambient temperatures below 0°C (32°F). Radiator Duct Flange

### Electrical System

- Alternator Strip Heater
- Battery
- Battery Charger, Equalize/Float Type
- Battery Heater
- Electronic Governor
- Line Circuit Breaker (NEMA type 1 enclosure)
- Line Circuit Breaker with Shunt Trip (NEMA type 1 enclosure)

### Miscellaneous

- Air Cleaner Restriction Indicator
- Engine Fluids Added
- Rated Power Factor Testing
- Rodent Guards

#### Literature

- General Maintenance
- NFPA 110
- Overhaul
- Production

### Warranty

- 2-Year Basic Limited
- 5-Year Basic Limited
- 5-Year Comprehensive Limited

### Other Options

 •
 •

 •
 •

 •
 •

 •
 •

 •
 •

 •
 •

 •
 •

 •
 •

 •
 •

 •
 •

 •
 •

 •
 •

 •
 •

 •
 •

 •
 •

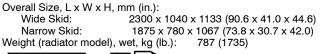
 •
 •

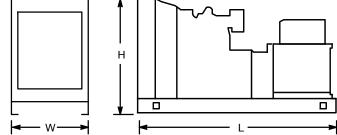
 •
 •

 •
 •

 •
 •

### **Dimensions and Weights**





NOTE: This drawing is provided for reference only and should not be used for planning installation. Contact your local distributor for more detailed information.

### DISTRIBUTED BY:

G5-437 (40REOZK) 2/16a