

RV MicroLite[™] 2800 GenSet



4016 Quartz Drive Santa Rosa, CA 95405 Phone: 707 539-9003 Fax: 707 539-5212 Email: sales@generatorjoe.NET

www.generatorjoe.NET



RV GenSet

- **■** Lightweight
- Gasoline or LP Fueled
- Quietest Generators of their Size
- Easy Maintenance with Single-Side Service
- Completely Enclosed, Quick, Easy to Install
- 3-Year Limited Warranty
- **■** Low Fuel Consumption

Ratings and Models	Model	Fuel	Hz	RPM	Watts	Voltage	Amps	Phase	Circuit Breaker
	2.8 KV-FA/26100	Gasoline	60	3600	2800	120	23.3	1	25A
	2.5 KV-FA/26120	LP Vapor	60	3600	2500	120	25.0	1	25A
	2.0 KV-FR/33742	Gasoline	50	3000	2000	220	10.0	1	10A
	2.0 KV-26119	LP Vapor	50	3000	2000	220	9.1	1	10A
	Ratings apply to altituderating: Power outp (5.5°C) increase in al	out will decrease	3.5% f	or éach 1,	000 ft (305	i m) above s	ea level ar	nd 1% for ea	ach 10°F

Weight, Size and Sound Level

- 113 lbs (51 kg)
- Length 24 in, Width 16.44 in, Height 12.25 in
- 60 Hz 72 dB(A) @ 10 ft before installation*, full load
- 50 Hz 64 dB(A) @ 7 m before installation*, full load





4016 Quartz Drive Santa Rosa, CA 95405 Phone: 707 539-9003 Fax: 707 539-5212 Email: sales@generatorjoe.NET

Web www.generatorjoe.NET

^{*}Typical installation will further reduce sound level.

Standard Features

- Onan sound-attenuating enclosure
- Focalized mounting system with vibration isolators
- Cross-flo cooling
- Sheet steel drip controlling base
- Enclosed muffler
- USDA Forest Service approved spark arrestor muffler
- Adjustable mechanical governor
- Automatic choke
- Engine preheat
- Overhead valves

- Single-side service
- Low oil level shutdown
- Electric fuel pump (gasoline); electric solenoid (LP)
- Mounted control panel
- Connector for remote 3-wire start
- Electric start
- Fused DC circuits to protect set wiring and remote control wiring
- Magnetic circuit breaker
- 50 in (1.3 m) generator output leads
- Solid-state ignition

Engine Detail

Model: Onan GH-200

Design: 4-cycle, single cylinder, overhead valve

Displacement: 12 in³ (197 cm³) Compression Ratio: 8.5:1 Power: 7.0 bhp (max) at 3600 r/min Cooling: Pressurized air

Fuel System: (Gasoline) electric fuel pump, fuel lift 3 ft (914 mm); (LP) Electric fuel solenoid; automatic

choke

Combustion Air: 60 Hz: 12.5 ft³/m (0.35 m³/min) at 3600 r/min; 50 Hz: 10.4 ft³ (0.3 m³/min) at 3000 r/min

Average Fuel Consumption:

Gasoline	No Load	Half Load
60 Hz 2.8 KV	0.20 (0.80)	0.30 (1.14)
50 Hz 2.0 KV	0.20 (0.80)	0.23 (0.90)

LP	No Load lbs/h(kg/h)	Half Load
60 Hz 2.5 kV	0.85 (0.39)	1.45 (.66)
50 Hz 2.0 kV	0.85 (0.39)	1.28 (0.58)

Ignition System: Breakerless, electronic Starting System: Remote, 12 V, 3-wire negative ground, start-stop rocker switch on control

Connector for remote start cable **Lubrication:** Splash lubrication **Oil Capacity:** 1 qt (0.95 L) Low Oil Level Shutdown

Cylinder-Crankcase: Alloy aluminum with iron

cylinder liner cast into the block

Aluminum oil base

Full Load gph(I/h) 0.43 (1.63) 0.40 (1.50)

Full Load lbs/h(kg/h) 2.35 (1.07) 1.92 (0.87)

Cylinder Head: Alloy aluminum, removable

Generator
Detail

Design: Onan 2-pole self-excited revolving field Permanently aligned to engine by a tapered shaft Drip-proof construction

Insulation System and Temperature Rise: Meets ANSI/RVIA EGS-1, BS-4999 standards, and CSA 946 standards

Cooling: Direct Drive Centrifugal Blower. Air required: Includes engine cooling air 300 ft³/m (8.5 m³/min) at 3600 r/min; 250 ft³/m (7.1 m³/min) at 3000 r/min;

Rotor: Laminated electrical steel assembly pressfitted to shaft, balanced, heavy insulated copper wire windings

Stator: Laminated electrical steel assembly skewed for excellent waveform. Heavy insulated copper wire windings.

Voltage Regulator: Electronic DC Brushes: Electrographitic

GenSet Performance

Air Conditioner Operation:

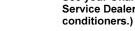
60 Hz: at 500 ft. (152.4 m and 100°F (38°C:). The 2.8 KV genset will start and run one approved 13,500 Btu air conditioner (14.7 cooling amps or less) plus a 600 W baseload, or one approved 11,000 Btu air conditioner plus a 900 W baseload The 2.5 KV genset will start and run one approved 11,000 Btu air conditioner plus a 300 W baseload.

50 Hz: at 500 ft. (152.4 m) and 100°F (38°C). The 2.0 KV will start and run one 7800 Btu air conditioner (5.5 cooling amps or less) with a 300 W baseload. See your Onan Distributor or Certified Onan Service Dealer for a listing of approved air

Voltage Regulation: Exceeds requirements of ANSI/EGS-1 ±10%

Frequency Regulation: Exceeds requirements of ANSI/RVIA EGA-1 ± 5%

Average Sound Level: Approximately 58 dB(A) (54.5 dB(A) at 50 Hz) at 50 ft (15 m) or 70 dB(A) (68.5 dB(A) at 50 Hz) at 10 ft (3 m, installed, at full load)



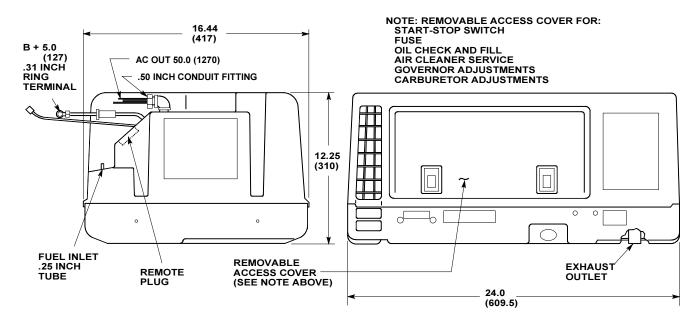




4016 Quartz Drive Santa Rosa, CA 95405 Phone: 707 539-9003 Fax: 707 539-5212 Email: sales@generatorjoe.NET

Web www.generatorjoe.NET

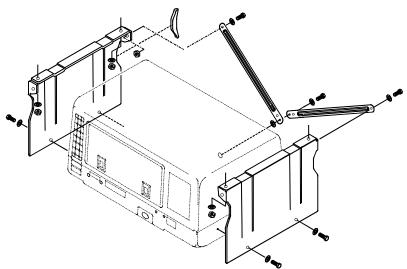
Basic Dimensions



Dimensions in parentheses are millimeters.

CAUTION: Drawings are supplied for reference only and should not be used for design or installation. Net weight: 113 lb (51 kg)

Underfloor Mounting Kit (Part #403-2689) Microlite 2800



CAUTION: Drawings are supplied for reference only and should not be used for design or installation.

Options and Accessories

- Remote start/stop rocker switch (P/N 300-2313)
- Deluxe remote control with start/stop switch, battery conditioner meter and running time meter (P/N 300-2314)
- Remote control plug and wire harness (10 ft -P/N 388-2260-01, 30 ft - P/N 338-2260-02)
- Battery, 12 V, 360 cold cranking amps at 0°F (-18°C) (P/N 416-0717)
- Under floor mounting kit (P/N403-2689)
- Tailpipe for 18-25 in exhaust installations (P/N 155-2174)

- Exhaust kit for installations over 2 in (P/N 155-2324)
- Exhaust resonator (P/N 155-2449)
- Exhaust down tube kit (PN 155-2425)
- Remote fuel tank kit (P/N 415-0584)
- Compartment mount installation template (P/N 539-1386)
- Under floor mount installation template (included in mounting kit P/N 403-2689) (P/N 539-0978)

Onan Testing for RV Application

Tested at extremes of temperature -20° F (-29° C) to 120° F (49° C) for starting and operation.

Tested with RV loads, air conditioners, microwaves, converter, TVs, VCRs.

Tested installed. Onan owns RVs used for product development testing.

Tested in high humidity conditions.

Tested in salt spray conditions.

Tested in heavy airborne dust conditions.

Field Test program.

60 Hz (120V only) models listed by SGS United States Testing Company, Inc. per ANSI/EGS-1-1998 and CSA-certified per Electrical Bulletin 946.

Ratings apply to altitudes up to 500 ft (150 m), 85° F (29° C) ambient with muffler, in RV enclosure.

60 Hz models meet U.S. EPA Phase I and 1995-2001 California emission regulations for small off-road engines.









Operating Temperature Range

Gasoline sets will operate from -20°F (-29°C) to 120°F (49°C). LPG sets will operate from 0°F (-18°C) to 120°F (49°C). LPG set starting and operation below 32°F (0°C) depends upon LP tank capacity, surface area and butane content of LPG.

Warranty Policy

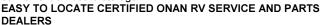
The Onan Limited Warranty covers virtually everything except routine maintenance for the first two years you own your RV generator set, and covers parts and labor on major power train and generator set parts during the third year. In addition, it also includes a free 90-day adjustment policy, which provides that Onan will make minor adjustments to your new genset during the first three months you own it - free of charge! Please note: The Onan 3-year Limited Warranty applies to RV generators used in RV applications only, and does not apply to RV generators used in commercial mobile applications.

For complete Onan Limited Warranty details see your Onan Distributor or Certified Onan Service Dealer.

After Sale Support

GENUINE ONAN MAINTENANCE PARTS AND PRODUCTS

For your ongoing satisfaction and the dependability of your Onan RV genset, Onan offers a complete line of replacement and tune-up parts, oil and maintenance chemicals specifically designed for RV gensets. Easy to find at certified Onan RV Service and Parts Dealers coast to coast, Onan Green LabelTM RV parts are packaged for correct selection and convenient on-board storage.



Onan has trained, tested and certified over 1000 authorized Onan RV Service Dealers covering most major metropolitan areas in the U.S. and Canada.





See Your Onan Distributor:





4016 Quartz Drive
Santa Rosa, CA 95405
Phone: 707 539-9003
Fax: 707 539-5212
Email: sales@generatorjoe.NET
Web www.generatorjoe.NET

WARNING:

Do not use this genset on a boat. Such use

may violate U.S. Coast Guard regulations, and can result in severe personal injury or death from fire, explosion, electrocution, or carbon monoxide poisoning.

Onan is a registered trademark of Onan Corporation.
Printed in U.S.A.

Important: Backfeed to utility system can cause electrocution and/or property damage. Do not connect to any building electrical system except through an approved device and after building main switch is opened.